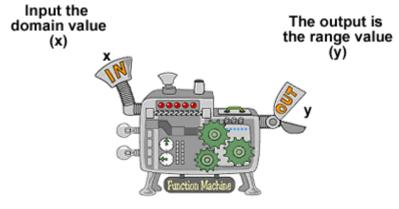
www.TUTOR-USR.com worksheet

Algebra Not Relations &		Name: Period:		
Definitions:	<u>set</u> – A group of	, objects, or		
	$\{0, 1, 2\}$ $\{(0, 1), (1, 2), (1, 3), (2, 4)\}$			
	<u>relation</u> – A set of			
	{(0, 1), (1, 2), (1, 3), (2, 4)}			
	<u>domain</u> – In a relation, the domain is	s all the	·	
	<u>range</u> – the range is all the			
	Domain Set (x-values): Range Set (y-values):	{	}	
		(}	
	<u>o not duplicate)</u> .			
	<u>function</u> – A relation where each value (x) is paired with exactly or value (y) is called a function.			
	<u>function rule</u> – an Examples: $y = 3x + 4$			
	A function is in instead of y does not change how you			

You can think of a function as a number machine. You input the domain value (x) and the function machine outputs the range value (y). Each input (x) can only have one output (y) value). If it outputs more than one y value, the function machine will clog. The relation would not be a function.





In order for a relation to be a function, you can only get one y output for every x you input!!!!

Not all relations are functions. One way we can see whether a relation is a function is to draw a

Is each relation a function? Use a mapping diagram. Explain your answer.

Example 1: $\{(0, 1), (1, 2), (1, 3), (2, 4)\}$

Domain Values (x) Range Values (y)

Draw Mapping \rightarrow Diagram

Is this a function? _____ Explain:



Example 2: {(0, 1), (1, 2), (2, 2), (3, 4)}

Domain Values (x) Range Values (y)

Draw Mapping \rightarrow Diagram

Is this a function? _____ Explain:

Example 3: {(-2, 3), (2, 2), (2, -2)}

Domain Values (x)

Range Values (y)

Draw Mapping \rightarrow Diagram

Is this a function? _____ Explain:

Another way to determine if a relation is a function is to use the ______.

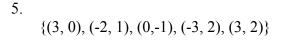
www.TUTOR-USA.com worksheet

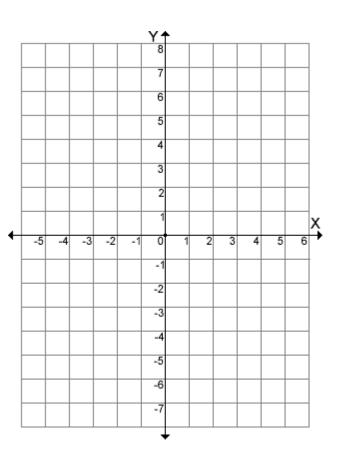
Graphing a relation on the coordinate plane gives you a visual way to determine whether a relation is a function. If you can draw a vertical line that passes through two or more points, the relation is NOT a function. On the other hand, if the vertical line passes through at most one point on the graph, the relation IS a function.

Graph the relation shown in each table below. Is it a function? Use the vertical line test. Explain.

4.

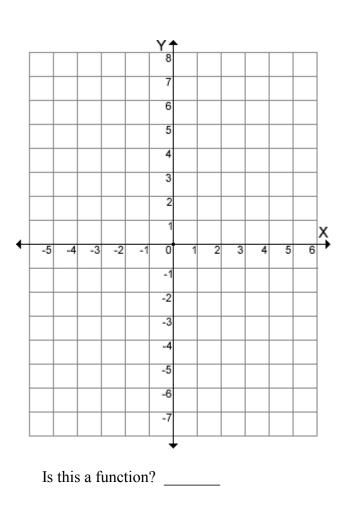
Domain	Range	(x, y)	
(x)	(y)		
-4	-3	()
2	0	()
3	0	()
4	3	()
5	-2	()





Is this a function?

Explain:



Explain: